


Let Us Chase The Squirrel

Song variation

Part 1

Math for your ears!



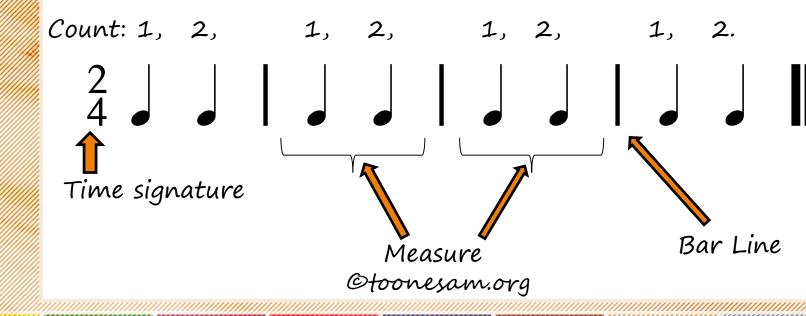
Otoonesam.org

Vocabulary review:

Time Signature: It tells you how the music should be counted.

Measure: A specific number of beats defined by the time signature.

Bar Line: A vertical straight line between measures.



Answer page: (Part 1.)



- 1) You just heard 4 measures.
- 2) There were 2 beats in each measure.
- 3) So there were 8 beats altogether in the whole piece.

Explanation: 4 groups of 2 beats = 8 beats
$$4 * 2 = 8$$

Otoonesam.org

Let Us Chase

Song variation

Part 1.





Mi Mi Mi Do Re Do Re Re

Otoonesam.org

Create you own music game!

Here is how:

- 1. Print out the "Create you own music" page.
- Make a musical piece and write the name of each note right below the note itself.
- 3. Play your musical piece (or just a part of it) first, using your tablet or keyboard.
- 4. Ask the following questions:
- "How many measures did you just hear?"
- "How many beats were in each measure?"
- "So how many beats were there altogether in the whole piece?"

©toonesam.org



Let Us Chase The Guirrel

Song variation

Part 1.

Name: _____

Create your own music!
Use two of the following 3 notes: Do, Re and Mi.



(Make sure that you only use two of the following 3 notes: Do, Re and Mi!)

Otoonesam.org



Hand Signs

Piano Fingering Chart

Music Notes



"M"



Note E (Mi)



"Re"



Note D (Re)



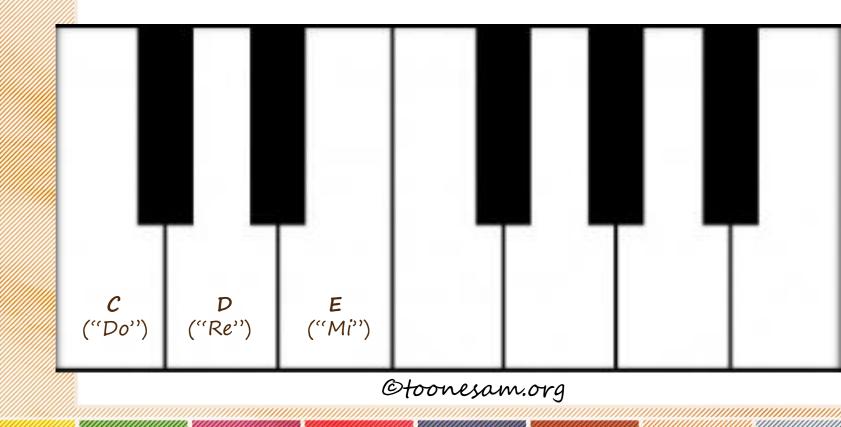
"Do"



Otoonesam.org

Note C (Do)

Keyboard Practice Pad



You are fantastic! Thank you!

